




HAND BLOWN GLASS | MADE IN ENGLAND ESTABLISHED 2010




CURIOUSA & CURIOUSA CATALOGUE 2021

Pendants	8 -1
Floor & Table Lamps	11
Sculptural Stacks	2- 3
Stemmed Pendants	3
Chandeliers	4- 9
Wall Lights	20-21
Bathroom & Outdoor	22
Options	23



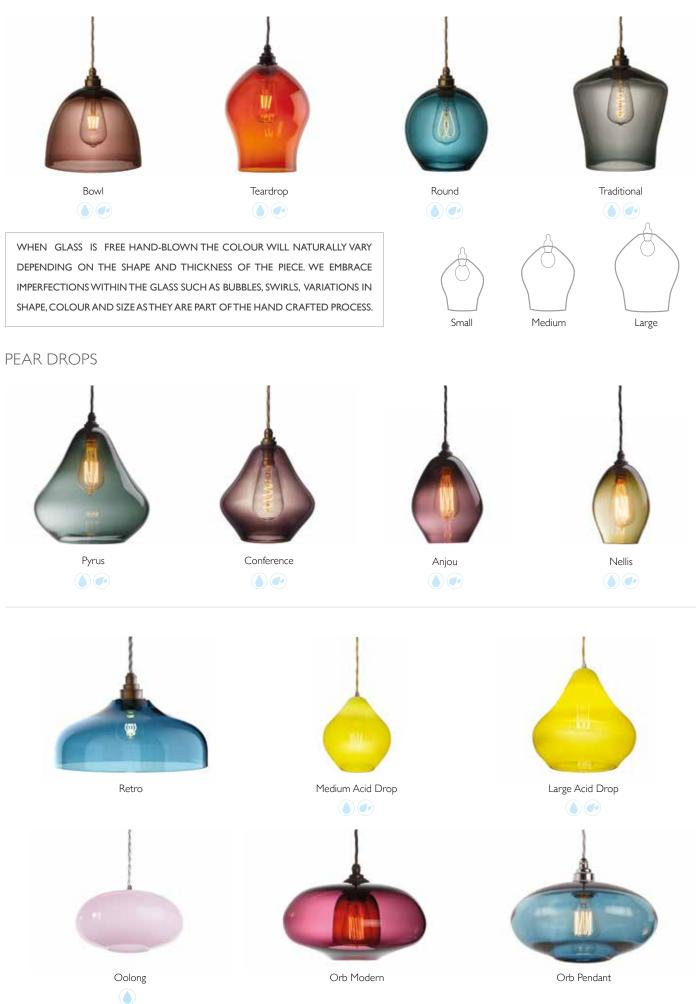






GLASS PENDANTS

CLASSIC RANGE Our Classic Pendant Range can be blown to order as Small, Medium or Large.





Siren (Ceiling mounted - see page 22)



Chime





Strial Pendar



Bubble Light



Medium Oshka



Large Oshka



Tor Light



Caravaggio* Medium Teardrop



Snowdrop



Caravaggio* Small Cup



Cocoon



Caravaggio* Medium Cup



Fabio



Caravaggio* Small Traditional





FLOOR & TABLE LAMPS


TASSEL LIGHTS



SCULPTURAL STACKS







STEMMED PENDANTS



CHANDELIERS Cylinder Suspension in Walnut or Oak. Choose your fitting finish, shades and length.



10 Drop Pear Drop Chandelier (plate d. 120mm) 10 Drop Acid Chandelier (plate d. 120mm) 10 Drop Catherine Chandelier (plate d. 120mm)

CLUSTERED CHANDELIERS 🌔

Choose your finish, shades and length. Plate finishes - Aged Brass, Dark Bronze, Brushed Nickel, Brushed Brass, Chrome. Plate d. 120mm



260 PLATE CHANDELIERS 💧

Choose your finish, shades and length. Plate finishes - White Powdercoat, Aged Brass, Dark Bronze, Brushed Nickel, Brushed Brass, Chrome.





For all bespoke chandeliers, choose your finish, shades and length. Plate finishes - White Powdercoat, Aged Brass, Dark Bronze, Brushed Nickel, Chrome.



Suspension Bar (up to 2000mm in length) Finishes - White Powdercoat, Brushed Brass, Aged Brass, Dark Bronze, Brushed Nickel, Oak, Walnut

Rectangular Raft (up to 2000mm in length, 150mm width) Finishes - White Powdercoat, Brushed Brass, Aged Brass, Dark Bronze, Brushed Nickel, Chrome.

HAND CRAFTED TO ORDER

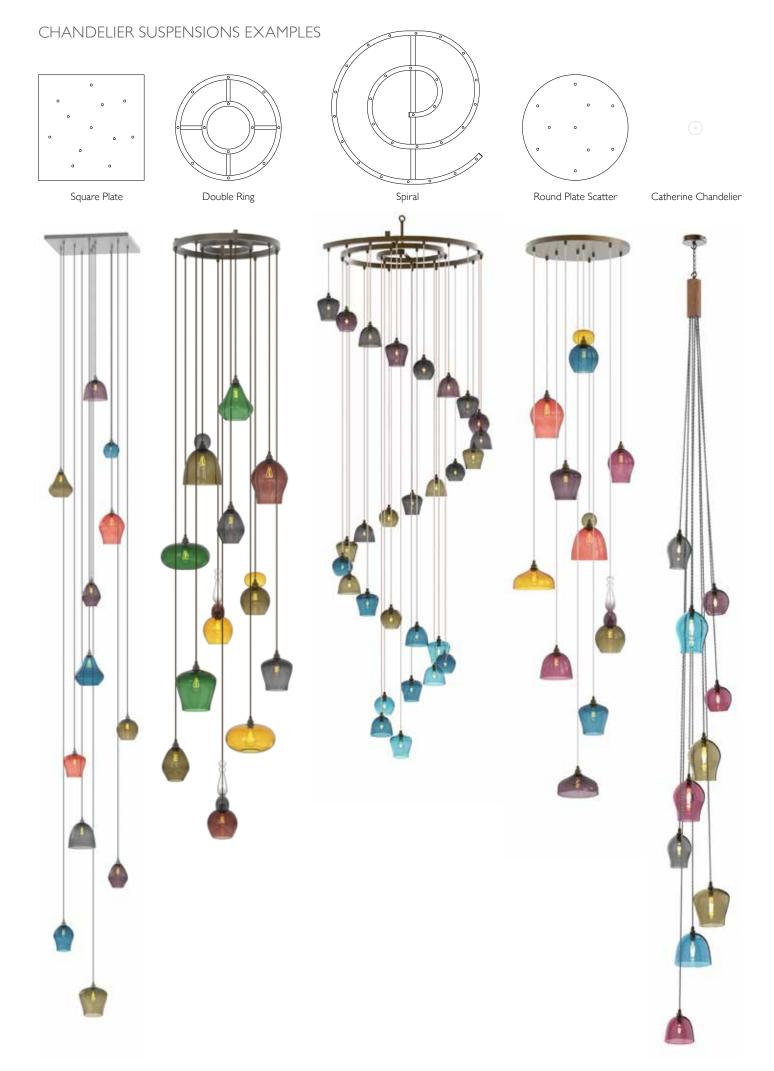
Every light piece is hand-blown and hand-built to order, so each design can be made to your exact requirements. We can work directly with architects and structural engineers, not only ensuring your chandelier is visually stunning, but that the technical design and installation goes as smoothly as possible. The bespoke chandelier below shows how successfully many of our pendants, stemmed pendants and sculptural stacks can work together in one piece.

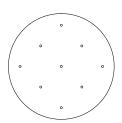


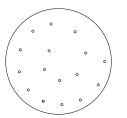


Catherine Chandelier (10 Drop)

Many of our pieces can be adapted to suit a space. Here we have lengthend our Catherine Chandelier to work within a stairwell.







Round Plate Sloped

d Round Plate Spiral









DRAWING SERVICE

It is impossible to truly capture the fluid elegance of hand-blown glass lighting but our drawing service does help visualise style, colour and a sense of scale. By using industry standard software, our design files can be used by architects and interior designers to integrate our lights into their own design schemes, whilst our in-house visualisations and renders hugely help our customers make informed decisions.

SIREN WALL LIGHTS

CHINA AND GLASS

These wall lights use glass and lustred ceramic plates, bowls and dishes.



Treble Large 3 piece



Tempo Large 2 piece



Bass Large 2 piece



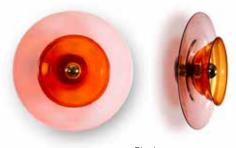




These wall lights use glass plates, bowls and dishes.




Boom Large 3 piece



Rhythm Large 2 piece



Alto Large 2 piece





WOOD AND GLASS WALL LIGHTS ightarrow

The Pop Wall Light can work with any Small shade. The Japonica and Deco wall lights can be made with many of our other pendants.





Deco Walnut Arm Antonio

METAL AND GLASS WALL LIGHTS ()

The Pop, Nouveau, Swan and Mod wall light can be made with or without the flex using any of our Small glass shades The Vintage and Swan Wall Lights can be made with any of our Small or Medium shades.

Finishes - Aged Brass, Dark Bronze, Brushed Nickel, Brushed Brass, Chrome.



Mod Small Bowl



Nouveau Small Round



Vintage Small Teardrop



Swan Small Teardrop



Long Arm Mod Small Round



Mod with Flex Small Round



Mod Medium Cup Caravaggio



Mod Small Teardrop Tassel

BATHROOM & OUTDOOR LIGHTING

Many of our Wall Lights, and many of our single Pendants, Chandeliers and Sculptural Stacks, can now be made to IP45 (bathroom), IP44 (bathroom with wood or tassel) or IP65 (outdoor) standards, meaning they can be used in wet areas, near sinks and showers (Zones I & 2) or for outdoor areas and are fully compliant with BSEN 60598-1 (2015). Each light piece is made to measure using round, fabric covered flex (non twisted) or metal rods and features an enclosed LED G9 bulb. Look for these symbols within our range to denote IP45 () or IP65 () IP44*

BATHROOM LIGHTING



OUTDOOR LIGHTING 🕢

Any of our small and medium shades can be used with our outdoor wall lights and fixed pendants.



Neo Long

Neo

Regal

Curio

Pendants

OPTIONS

Slate Grey

Aubergine

Pear

Filament

E27 / B22

6 W

Pear

Double Loop

E27 / B22

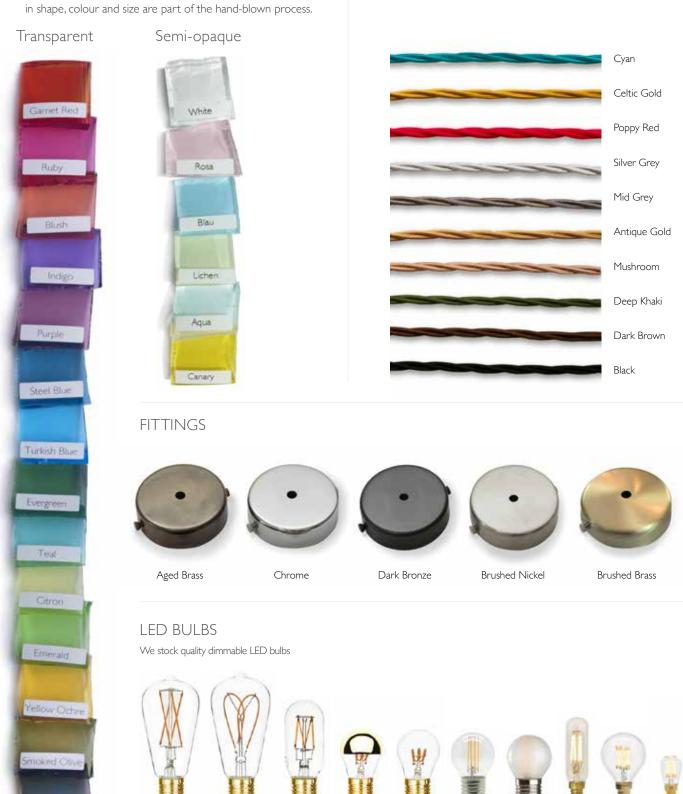
6W

GLASS COLOURS

Glass samples can be ordered from our contact page on our website. These colours are only a guide. When glass is hand-blown the colour will naturally vary depending on the shape and thickness of the piece. Any small imperfections within the glass such as bubbles, swirls, slight variations

FLEX

The fabric twisted flex is stocked in ten colours. Other colours or styles of flex are available. All pendants are supplied with I m of adjustable flex but can be specified to any length. NB. American and bathroom flex is supplied non-twisted.



Pluto Piccolo Totem EI4 F14 EI4 E27 / B22 3W 3W 2W

More information on options as well as detailed specification sheets can be found on our website.

Gold

Crown

E27

4W

Golf Ball

Spiral

E27 / B22

4W

Golf Ball

E27 / B22

4W

Golf Ball

Frosted

4W

Mini Tube

Filament

E27 / B22

4W





Derbyshire Workshop & Showroom

Haarlem Mill, Derby Road, Wirksworth, Derbyshire, DE4 4BG UK

> Tel: +44 (0) | 629 826284 studio@curiousa.co.uk

> > www.curiousa.co.uk

Appoinments Available www.curiousa.co.uk/contact

London - Martin Moore Kitchens Showroom, Fulham

Derbyshire - Curiousa & Curiousa Showroom, Haarlem Mill, Wirksworth